
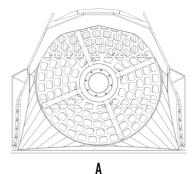
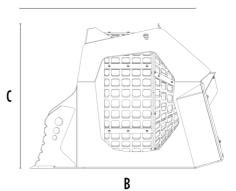
## SCREENING BUCKET MB-LS220 S2











## SPECIFICATIONS

Ω¢.

lb	33,100 - 55,120
lb	6,173
СУ	3.14
PSI	2,901 - 3,626
PSI	< 290
gal/min	32 - 37
in	63
in	48
in	86
in	93
in	70
	lb cy PSI gal/min in in in in in

\* Please verify machine's Rated Operating Capacity

\*\* The minimum hydraulic flow rate value must be alongside the required operating pressure

## **OPTIONAL ACCESSORIES**

Hour meter

## **APPLICATION AREAS**





Maintaining landscape and agricultural areas







